

Data sheet

MMIMYK

Programmable controller



MMIMYK is the advanced "all in one" device that performs up to three different functions:

- Programming module
- Gateway
- Data logger

It has a bright graphic display and a keyboard that enable to configure the module to run several functions.

It has also a slot for SD/MMC card (Multi Media Card) to extend the memory capacity

Features MMIMYK

- Full graphic OLED display, 128x64 dots resolution
- Easy connection to MCX CANbus network through telephone plug
- SD/MMC card slot for easy software upload and datalogging
- Modbus RS485 serial interface

- Powered by the MCX which it is connected to or the other way round
- Can execute an application like any MCX device
- Dimensions 105x72 mm
- Mounting DIN rail or portable

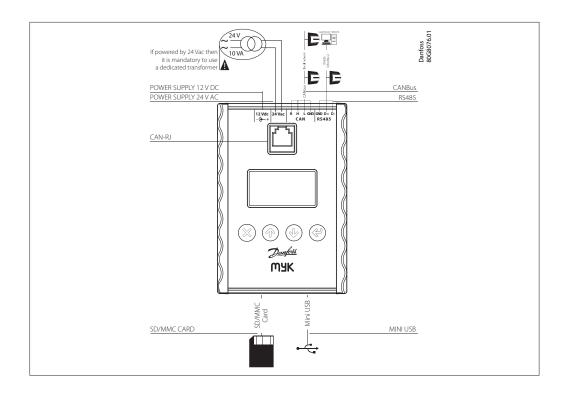


General features

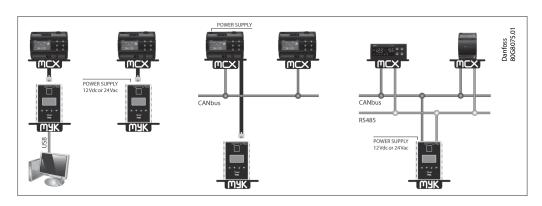
FEATURES	DESCRIPTION	
	From the MCX through the RJ12 telephone connector	
	12 V DC (from DC connector)	
Power supply	24 V AC SELV (from screw plug-in connector type pitch 3.5 mm): on this supply it is advisable to use a dedicated transformer 24 V AC-10 V A It is mandatory if MMIMYK is connected to devices without insulation between power supply and extra-low voltage such as EXD316	
	From USB 2.0 (maximum 500 mA)	
Plastic housing	DIN rail mounting complying with EN 60715	
Ball test	125 °C according to IEC 60730-1 Leakage current: ≥250 V according to IEC 60112	
Operating conditions	CE: -20T60, 90% RH non-condensing	
Storage conditions	-30T80, 90% RH non-condensing	
Integration	In Class I and/or II appliances	
Index of protection	IP20 only on the front cover	
Period of electric stress across insulating parts	Long	
Resistance to heat and fire	Category D	
Immunity against voltage surges	e Category I	
Software class and structure	Class A	
Approvals	CE mark This product is designed to comply with the following EU standards: • Electromagnetic compatibility EMC directive 2014/30/EU: - EN 61000-6-4: 2007 +A1: 2011 (Emissions standard for industrial environments) - EN 61000-6-2: 2005 (Immunity for industrial environments) • RoHS directive 2011/65/EU and 2015/863/EU: - EN50581: 2012	



Connection diagram



Connection diagram

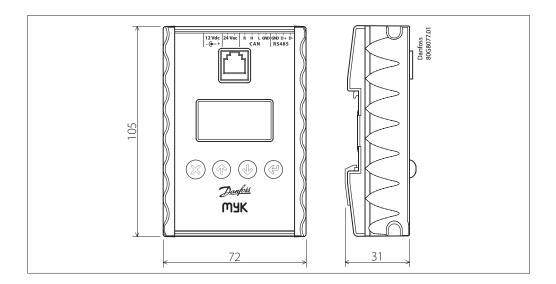


Connection

CONNECTORS	ТҮРЕ	DIMENSIONS
CAN-RJ	6/6 way telephone RJ12 plug type	• pitch 2 mm
connector		
Power supply	DC JACK type	• Ø 3.5 x 1.3 mm
connector		
Power supply	2 way screw plug-in connector type	• pitch 3.5 mm
24 V AC		• section cable 0.08 – 1.5 mm ²
connector		
CAN	4 way screw plug-in connector type	pitch 3.5 mm
connector		• section cable 0.08 – 1.5 mm ²
RS485	3 way screw plug-in connector type	• pitch 3.5 mm
connector		• section cable 0.08 – 1.5 mm ²
USB connector	Mini type B	
SD/MMC	For memory card SD/MMC type	• up to 2 GB
connector		



Dimensions



User interface

TYPE	FEATURES	DESCRIPTION
OLED	Display	Graphic OLED
display	Format	128 x 64 dots
	Active visible area	35 x 17.5 mm
Keyboard	Number of keys	4
	Keys function	Set by the application software
Memory	Internal	2 MB
	SD/MMC	Expansion slot (SD/Multi Media Card) up to 2 GB

Product part numbers

DESCRIPTION	CODE NO.
MMIMYK, PC/MCX INTERFACE AND MCX PROGRAMMING, DATA LOGGING, S	080G0073

Danfoss can accept no responsibility for possible errors in catalogues, brochures and other printed material. Danfoss reserves the right to alter its products without notice. This also applies to products already on order provided that such alterations can be made without subsequential changes being necessary in specifications already agreed.

All trademarks in this material are property of the respective companies. Danfoss and the Danfoss logotype are trademarks of Danfoss A/S. All rights reserved.